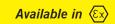


LINEARIS Electrical Linear Motion Drive Damper Actuator





www.stellantriebe.de

LINEARIS

Linear motion drive with power and precision in movement

With the Linearis ARIS provides an actuator for linear movement. Linear drives in open design, often called damper actuator, are found in industrial areas where valves with high torque requirement or complete flap systems are to be adjusted sensitively.



Particularly in harsh industrial environments, for example in painting lines, the LABS certified linear drive meets all requirements and performs his service there in 3-shift operation for adjustment of complex valve systems. Similarly, the drive heads of Linearis work with highest accuracy to regulate processes in industrial plants precisely.

The rotation of the drive unit is converted into a precise linear motion and can bring up a force of 600 to 5000 N. Thru the high-helix lead screws large strokes are possible with relatively few turns and noise is reduced.

A maintenance-free operation saves time and costs and increases efficiency. It also reduces the risk of accumulation of dirt, because the integrated lubricants of the spindle nut allow a dry run. The practical and connection optimized design of the Linearis, create a comfortable setting, where customers can choose between the classic actuator Nano+ and CL or the fully electronic actuator Tensor. The long holes for bracket mounting ensure a simple, fast and easy installation in any location.

ARIS Stellantriebe GmbH – Your experienced partner. For many years, the ARIS brand stands for high quality and customized solutions in all areas of industrial plant and machinery:

- Environmental engineering
- Pharmaceutical industry
- □ Food industry
- Heater/Burner
- Furnaces
- Public services
- □ Supplier

ARIS Actuators and valves work in various applications:

- Dosing pumps
- Industrial burners
- □ Air conditioning and ventilation
- Boilers
- Painting lines
- Blinds
- Industrial furnaces
- Autoclaves



Due to the high-helix of the spindle, the required engine speed is reduced substantially – the engines are more durable because they clearly run cooler and quieter.



"

"The mechanism of this damper actuator is a relief for the technicians and the entire system."



Easy installation thanks to long holes, aluminum milled parts and separately interchangeable drive head.

"

"

"The assembly of the Linearis always runs smoothly and on exchanging the drive the linear unit simply remains in position.

Linearis TE Tensor Drive

- Robust industrial design
- Installable in any position
- Maintenance-free
- Permanently monitored BLDC motor
- Electronic setting of end and intermediate positions
- Electronic wear- and backlash-free position indication via 2 Hall sensors
- Multi voltage power supply (85-265 V AC) or Low voltage power supply (24 V DC)
- Several add-ons (bus, PID controller, electronic poti, position indicator, special characteristic curve etc.)



Specifications

Force	max. 5000 N (higer forces upon request)
Actuating time	0.5 mm4 mm/sec
Travel	150/300 mm stroke (more stroke lengths upon request)
Voltage	Multi voltage (85-265 V AC) or low voltage (24 V DC)
Ambient temperature	−15 °C+60 °C
Protection class	IP 65
Duty cycle	100%

LABS free, according to Daimler Test Standard, approved by Fraunhofer Institute.



Drive unit

Type Linearis TE	Force N	Actuating time mm/sec
06-07	600	0.7
06-17	600	1.7
06-20	600	2.0
06-33	600	3.3
06-40	600	4.0
12-07	1200	0.7
12-17	1200	1.7
12-25	1200	2.5
18-07	1800	0.7
18-10	1800	1.0
18-13	1800	1.3
25-12	2500	1.2
32-08	3200	0.8
40-06	4000	0.6
50-05	5000	0.5
Туре	Force	Actuating time
Linearis TE	N	mm/sec
Linearis TE 06-07	N 600	mm/sec 0.7
Linearis TE	Ν	mm/sec
Linearis TE 06-07	N 600	mm/sec 0.7
Linearis TE 06-07 06-17	N 600 600	mm/sec 0.7 1.7
Linearis TE 06-07 06-17 06-20	N 600 600 600	mm/sec 0.7 1.7 2.0
Linearis TE 06-07 06-17 06-20 06-33	N 600 600 600 600	mm/sec 0.7 1.7 2.0 3.3
Linearis TE 06-07 06-17 06-20 06-33 06-40	N 600 600 600 600 600	mm/sec 0.7 1.7 2.0 3.3 4.0
Linearis TE 06-07 06-17 06-20 06-33 06-40 12-07	N 600 600 600 600 600 1200	mm/sec 0.7 1.7 2.0 3.3 4.0 0.7
Linearis TE 06-07 06-17 06-20 06-33 06-40 12-07 12-17	N 600 600 600 600 600 1200 1200	mm/sec 0.7 1.7 2.0 3.3 4.0 0.7 1.7
Linearis TE 06-07 06-17 06-20 06-33 06-40 12-07 12-17 12-25	N 600 600 600 600 600 1200 1200 1200	mm/sec 0.7 1.7 2.0 3.3 4.0 0.7 1.7 2.0
Linearis TE 06-07 06-17 06-20 06-33 06-40 12-07 12-17 12-25 18-07	N 600 600 600 600 600 1200 1200 1200 1800	mm/sec 0.7 1.7 2.0 3.3 4.0 0.7 1.7 0.7 0.7 0.7 0.7 0.7
Linearis TE 06-07 06-17 06-20 06-33 06-40 12-07 12-17 12-25 18-07 18-10	N 600 600 600 600 600 1200 1200 1200 1200	mm/sec 0.7 1.7 2.0 3.3 4.0 0.7 1.7 2.5 0.7 1.0
Linearis TE 06-07 06-17 06-20 06-33 06-40 12-07 12-17 12-25 18-07 18-10 18-13	N 600 600 600 600 600 1200 1200 1200 1200	mm/sec 0.7 1.7 2.0 3.3 4.0 0.7 1.7 2.0 3.3 4.0 0.7 1.7 2.5 0.7 1.0 1.3
Linearis TE 06-07 06-17 06-20 06-33 06-40 12-07 12-17 12-25 18-07 18-10 18-13 25-12	N 600 600 600 600 600 1200 1200 1200 1200	mm/sec 0.7 1.7 2.0 3.3 4.0 0.7 1.7 2.0 3.3 4.0 0.7 1.7 2.5 0.7 1.0 1.3 1.2

Intermediate values upon request.

Linear unit

Туре	Stroke mm	Weight (incl. drive) kg
150	150	8
300	300	9

More stroke lengths upon request.

Type example: Linearis TE 06-33 150 -> Drive 600 N (3.3 mm/sec) with 150 mm linear unit

Linearis N+ Nano+ Drive

- Robust industrial design
- Installable in any position
- Maintenance free
- Short-circuit proof synchronous motor
- Precisely adjustable switching cams
- Numerous options, e.g. additional switches, potentiometer, position indicator, position controller, manual override etc.
- Controller card PMR-Nano optional



Specifiactions

Force	max. 5000 N (higher forces upon request)
Actuating time	0.5 mm13 mm/s (load independant at AC)
Travel	150/300 mm stroke (more stroke lengths upon request)
Voltage	230 V AC, 50/60 Hz (Option 24/115 V AC, 24 V DC)
Ambient temperature	–15 °C+60 °C
Protection class	IP 65
Duty cycle	100%

LABS free according to Daimler test standard approved by Fraunhofer Institute.



Drive unit

Type Linearis N+	Force N	Actuating time mm/sec	Voltage
06-07	600	0.7	
06-17	600	1.7	
06-33	600	3.3	
06-66	600	6.6	
06-125	600	12.5	
12-07	1200	0.7	
12-17	1200	1.7	
12-33	1200	3.3	
12-66	1200	6.6	230 V AC 115 V AC
18-03	1800	0.3	24 V AC
18-07	1800	0.7	
18-17	1800	1.7	
18-26	1800	2.6	
18-66	1800	6.6	
32-30	3200	3.0	
40-08	4000	0.8	
50-08	5000	0.8	
50-20	5000	2.0	
50-20 Type Linearis N+	5000 Force N	2.0 Actuating time mm/sec	Voltage
Туре	Force	Actuating time	Voltage
Type Linearis N+	Force N	Actuating time mm/sec	Voltage
Type Linearis N+ 06-07	Force N 600	Actuating time mm/sec 0.7	Voltage
Type Linearis N+ 06-07 06-17	Force N 600 600	Actuating time mm/sec 0.7 1.7	Voltage
Type Linearis N+ 06-07 06-17 06-33	Force N 600 600 600	Actuating time mm/sec 0.7 1.7 3.3	Voltage
Type Linearis N+ 06-07 06-17 06-33 06-66	Force N 600 600 600 600	Actuating time mm/sec 0.7 1.7 3.3 6.6	Voltage
Type Linearis N+ 06-07 06-17 06-33 06-66 06-125	Force N 600 600 600 600 600	Actuating time mm/sec 0.7 1.7 3.3 6.6 12.5	Voltage
Type Linearis N+ 06-07 06-17 06-33 06-66 06-125 12-07	Force N 600 600 600 600 600 1200	Actuating time mm/sec 0.7 1.7 3.3 6.6 12.5 0.7	Voltage
Type Linearis N+ 06-07 06-17 06-33 06-66 06-125 12-07 12-17	Force N 600 600 600 600 600 1200 1200	Actuating time mm/sec 0.7 1.7 3.3 6.6 12.5 0.7 1.7	
Type Linearis N+ 06-07 06-17 06-33 06-66 06-125 12-07 12-17 12-33 12-66	Force N 600 600 600 600 1200 1200 1200 1200 120	Actuating time mm/sec 0.7 1.7 3.3 6.6 12.5 0.7 1.7 3.3 6.6	Voltage 24 V DC
Type Linearis N+ 06-07 06-17 06-33 06-66 06-125 12-07 12-17 12-33 12-66 18-03	Force N 600 600 600 600 600 600 600 1200 1200 1200 1200 1200 1200 1200 1200 1200	Actuating time mm/sec 0.7 1.7 3.3 6.6 12.5 0.7 1.7 3.3	
Type Linearis N+ 06-07 06-17 06-33 06-66 06-125 12-07 12-17 12-33 12-66	Force N 600 600 600 600 1200 1200 1200 1200 120	Actuating time mm/sec 0.7 1.7 3.3 6.6 12.5 0.7 1.7 3.3 6.6 12.5 0.7 1.7 3.3 6.6 0.3	
Type Linearis N+ 06-07 06-17 06-33 06-66 06-125 12-07 12-17 12-33 12-66 18-03 18-07	Force N 600 600 600 600 1200 1200 1200 1200 120	Actuating time mm/sec 0.7 1.7 3.3 6.6 12.5 0.7 1.7 3.3 6.6 12.5 0.7 1.7 3.3 6.6 0.3 0.7	
Type Linearis N+ 06-07 06-17 06-33 06-66 06-125 12-07 12-17 12-33 12-66 18-07 18-17	Force N 600 600 600 600 600 1200 1200 1200 1200	Actuating time mm/sec 0.7 1.7 3.3 6.6 12.5 0.7 1.7 3.3 6.6 0.7 0.7 0.7 0.7 1.7 3.3 6.6 0.3 0.7 1.7	
Type Linearis N+ 06-07 06-17 06-33 06-66 06-125 12-07 12-17 12-33 12-66 18-03 18-17 18-26	Force N 600 600 600 600 600 600 600 1200 1200 1200 1200 1200 1800 1800 1800 1800 1800 1800	Actuating time mm/sec 0.7 1.7 3.3 6.6 12.5 0.7 1.7 3.3 6.6 12.5 0.7 1.7 3.3 6.6 0.3 0.7 1.7 2.6	
Type Linearis N+ 06-07 06-17 06-33 06-66 06-125 12-07 12-17 12-33 12-66 18-07 18-17 18-26 18-66	Force N 600 600 600 600 600 600 600 1200 1200 1200 1200 1200 1200 1800 1800 1800 1800 1800	Actuating time mm/sec 0.7 1.7 3.3 6.6 12.5 0.7 1.7 3.3 6.6 0.7 1.7 3.3 6.6 0.7 1.7 3.3 6.6 0.3 0.7 1.7 2.6 6.6	
Type Linearis N+ 06-07 06-17 06-33 06-66 06-125 12-07 12-17 12-33 12-66 18-03 18-07 18-17 18-26 18-66 25-14	Force N 600 600 600 600 600 600 600 1200 1200 1200 1200 1200 1200 1200 1800 1800 1800 1800 1800 1800 1800 1800 1800 1800	Actuating time mm/sec 0.7 1.7 3.3 6.6 12.5 0.7 1.7 3.3 6.6 12.5 0.7 1.7 3.3 6.6 0.7 1.7 3.3 6.6 0.3 0.7 1.7 2.6 6.6 1.4	

Intermediate values upon request.

Linear unit

Туре	Stroke mm	Weight (incl. drive) kg
150	150	8.5
300	300	9.0

More stroke lengths upon request.

Type example: Linearis N+ 06-33 150 -> Drive 600 N (3.3 mm/sec) with 150 mm linear unit

Linearis CL CL Drive

- Robust industrial design
- Installable in any position
- Maintenance free
- Short-circuit proof synchronous motor
- Precisely adjustable switching cams
- Numerous options, e.g. additional switches, potentiometer, position indicator, position controller, manual override etc.
- Controller card PMR-Nano optional
- Cover 98-178 mm, depending on options
- Controller card PMR-CL optional



Specifications

Force	max. 5000 N
Actuating time	1.3 mm8.5 mm/s (load independant at AC)
Travel	150/300 mm Hub (more stroke lengths upon request)
Voltage	230V AC, 50/60 Hz (Option 24/115 V AC, 400 V DS, 12/24 V DC)
Ambient temperature	–15 °C+60 °C (optional –40 °C+80 °C)
Protection class	IP 65
Duty cycle	100%

LABS free according to Daimler test standard approved by Fraunhofer Institute.



Drive unit

Type Linearis CL	Force N	Actuating time mm/sec	Voltage
06-17	600	1.7	
06-20	600	2.0	
06-33	600	3.3	
06-67	600	6.7	
12-17	1200	1.7	
12-25	1200	2.5	
12-33	1200	3.3	
12-71	1200	7.1	230 V AC 115 V AC
18-14	1800	1.4	24 V AC
18-37	1800	3.7	
25-14	2500	1.4	
25-37	2500	3.7	
32-14	3200	1.4	
32-37	3200	3.7	
50-07	5000	0.7	
50-17	5000	1.7	
Type Linearis CL	Force N	Actuating time mm/sec	Voltage
06-17	600	1.7	
06-33	600	3.3	
06-51	600	5.1	
06-85	600	8.5	
12-17	1200	1.7	
12-33	1200	3.3	
12-51	1200	5.1	
12-85	1200	8.5	24 V DC
18-17	1800	1.7	
18-56	1800	5.6	
25-17	2500	1.7	
25-33	2500	3.3	
32-17		1.7	
52-17	3200	1.7	
32-33	3200 3200	3.3	

Linear unit

Туре	Stroke mm	Weight (incl. drive) kg
150	150	9
300	300	10

More stroke lengths upon request.

Type example: Linearis CL 06-33 150 -> Drive 600 N (3.3 mm/sec) with 150 mm linear unit

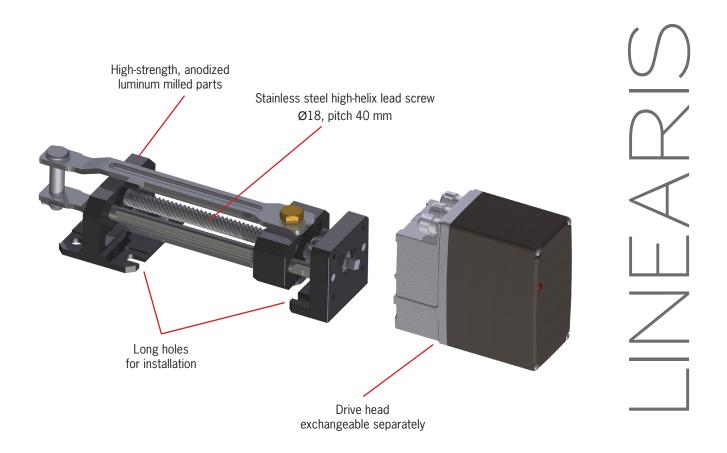
Linear unit

- Stainless steel high-helix lead screw Ø18
- Lead 40 mm with optimized efficiency
- Less turns per stroke length
- Long-life motor
- Slow and smooth motor movement
- Low noise and vibration
- Holding torque by self-hold of the actuator
- Separately exchangeable actuator
- High-strength, anodized aluminum milled parts, corrosion resistant and lightweight
- Long holes for fastening, i.e. easy installation
- Maintenance-free by dry-run, no lubrication necessary, no dirt deposits on grease (longer life span)
- Embedded (dry) lubricants inside the lead screw nut
- High quality "dryspin® technology". Lead screw and nut made by igus©

Materials linear unit

Bearing support	EN AW 7075
Holder lead screw nut	EN AW 7075
Connecting rod	Stahl verzinkt
High-helix lead screw	1.4301
Twist lock	1.4301
Thrust collar	1.4021
Lead screw nut	iglidur® J; Brass nut (CuSn12) with grease nipple upon request
Connecting rod pin	Messing
Stroke limiter	1.4301
Bushings	iglidur® J
Bolts Steel, galvanized	Stahl verzinkt





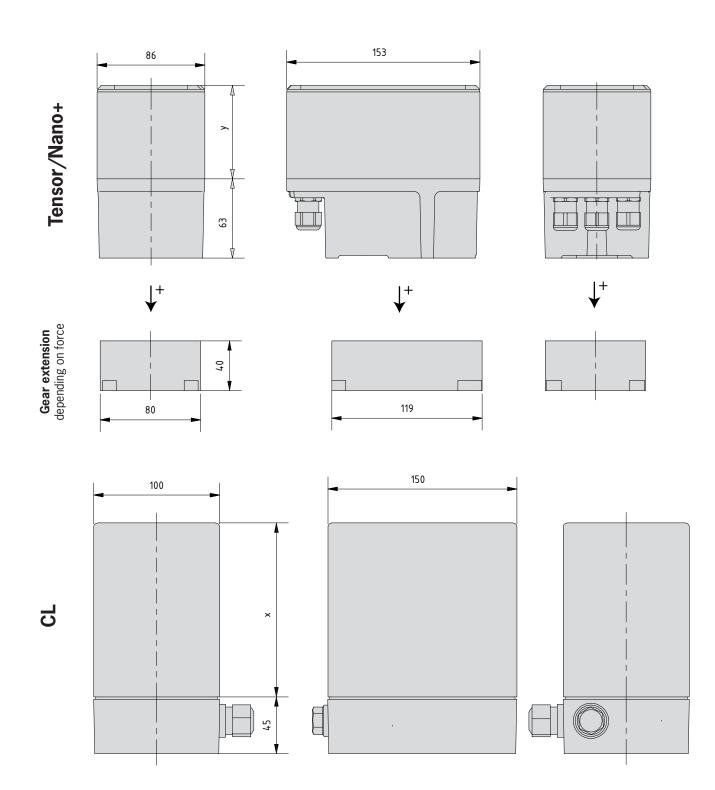
* dryspin® technology high-helix: Higher life span and efficiency

The dryspin® technology is based on wear-resisistant igus® high performance polymers, specially designed for screw drives, dryspin® offers a higher life span and effi ciency to high-helixes by their characteristics and geometries, specially matched to the nut and lead screw. By their freedom from lubrication, dryspin® screw drives are suitable for usage in rough industrial just as in clean and hygienic environments (e.g. laboratory automation).

dryspin® lead screw

- Lubricant-free
- High-tech polymer iglidur® J inside aluminum block
- Optimal transmission of the torque by form closure
- Vibration-isolating
- Smooth and steady run

Dimensions Drives



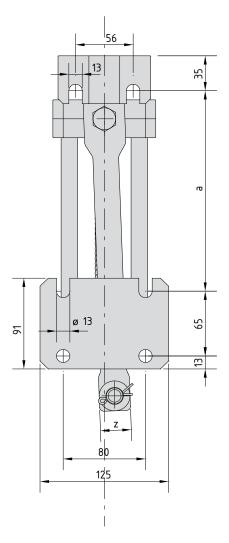
y (Cover height) depending on options: 74-145 mm

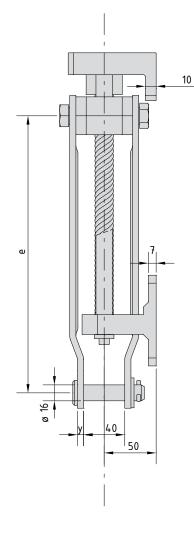
x (Cover height) depending on options: 98-178 mm

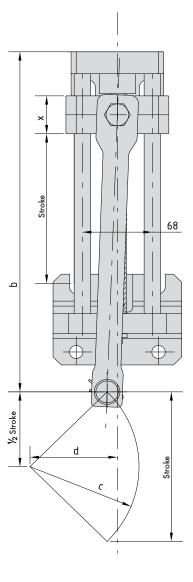


Dimensions linear unit

LINEARIS







Stroke	а	b	С	d	е
150	201	341	106	85	278
300	351	491	212	170	428
Ford	ce	Х)	/	Z
600	3200	33	6	5	30
3200	5000	65	8	3	32

Linearis Ex for Zone 1

Damper actuator for explosive atmosheres

Ex II 2G Ex d IIC T6 Gb

- Applicable for Zone 1 and Zone 2
- Appliance category 2G and 3G
- Pressurized encapsulation "d"
- Applicable for gases with increased flame transmission capacity "C"
- Highest temperature class T6
- For gases with ignition temperture > 85 °C
- Stainless steel connecting rods
- Electric conductive slide bearings

Ambient temperature	-20 °C+60 °C
Cable glands	1x M20x1.5 or 1x M20x1.5 + 1x M16x1.5
Housing	Aluminum (painted), base steel
Ex protection class	Ex II 2G Ex d IIC T6 Gb
Protection class	IP65

Linearis Ex for Zone 2/22

(Ex) II 3G Ex ec IIC T4 Gc X (Zone 2)

(Ex) II 3D Ex tc IIIC T80°C Dc X (Zone 22) Ambient temperature: −15 °C ≤ Ta ≤ 45 °C


- Compact design (Dimensions and specificatins as standard drive N+)
- Small surcharge from standard drive, lower price than with pressurized encapsulation
- Applicable in Zone 2 or 22
- Stainless steel connecting rods
- Electric conductive slide bearings
- High safety by single check at factory




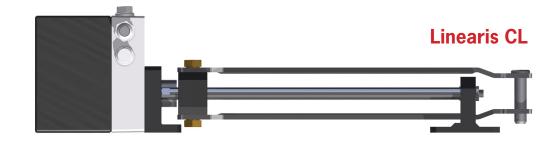





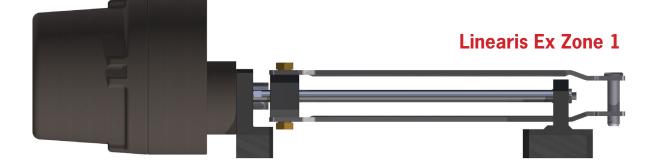
Type overview













ARIS bridges gaps

You are faced with a problem in your system and are looking for an alternative or new solution?

40 years of experience and expertise in-house. Through newly created capacities our design department is located back at ARIS headquarters in Troisdorf/Germany in 2014. We develop and build high-quality electric actuators that are equipped with contemporary technology. Drives made by ARIS are created in close cooperation of engineers, technicians and the sales team with our clients. So we are able to develop marketable products from scratch and execute to the production stage under one roof. In addition to standard products, we can implement individual solutions for customer projects as well as special drives as OEM goods.

Come to ARIS – Your specialist for modern actuator technology "Made in Germany".



ARIS Stellantriebe GmbH

Rotter Viehtrift 9 D-53842 Troisdorf Telefon +49 2241 25186-0 Telefax +49 2241 25186-99 aris@stellantriebe.de www.stellantriebe.de